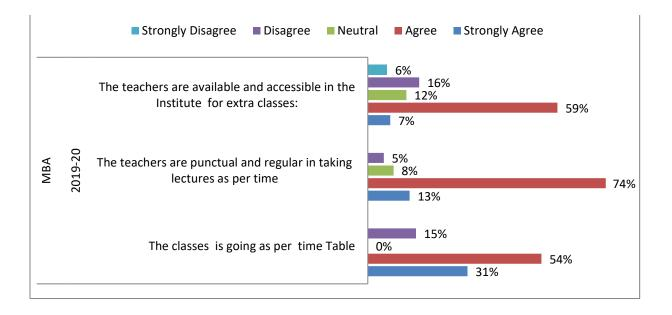


## <u>Feedback and Analysis</u> Academic Calendar & Time Table, Extra Classes 2019-2020

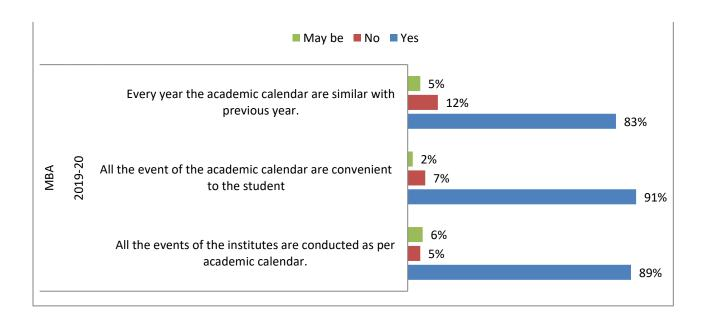
Course	Academic year	Parameter	Strongly Agree	Agree	Neutral	Disagree	Strongly Disagree
		The classes is going as per time Table	31%	54%	0%	15%	
MBA	2019-20	The teachers are punctual and regular in taking lectures as per time	13%	74%	8%	5%	
		The teachers are available and accessible in the Institute for extra classes:	7%	59%	12%	16%	6%



It can be seen from the graph that more than 74% of students are agree the teacher are take class as per time table,59% they are accessible for extra class and 85% of students are agree classes is going as per time Table.



Course	Academic year	Parameter	Yes	No	May be
		All the events of the institutes are conducted as per academic calendar.	89%	5%	6%
MBA	2019-20	All the event of the academic calendar are convenient to the student	91%	7%	2%
		Every year the academic calendar are similar with previous year.	83%	12%	5%

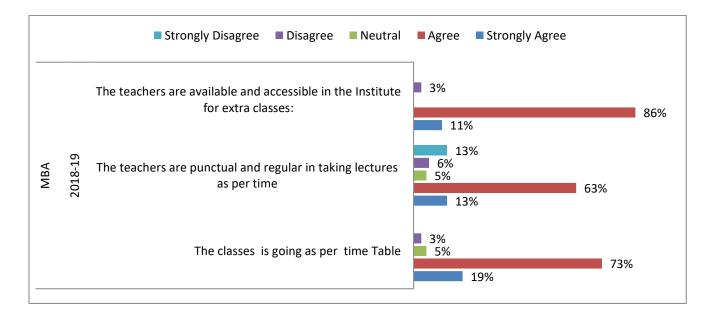


It can be seen from the graph that 89% of students are say yes all event are convenient to student, 91% of students are say yes all the events of the institutes are conducted as per academic calendar. 83% of students are saying yes all the event of the institutes is academic calendar are somewhat similar to previous year



#### Feedback and Analysis Academic Calendar & Time Table, Extra Classes 2018-19

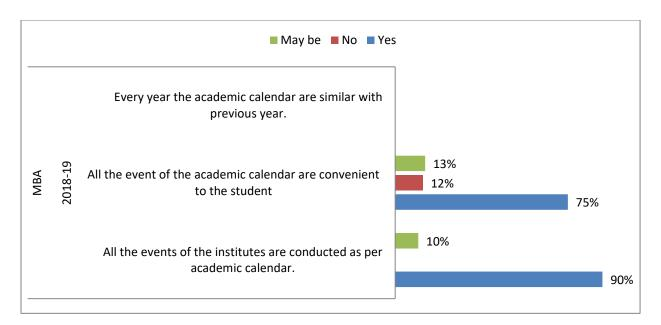
Course	Academic year	Parameter	Strongly Agree	Agree	Neutral	Disagree	Strongly Disagree
		The classes is going as per time Table	19%	73%	5%	3%	
MBA	2018-19	The teachers are punctual and regular in taking lectures as per time	13%	63%	5%	6%	13%
		The teachers are available and accessible in the Institute for extra classes:	11%	86%		3%	





It can be seen from the graph that more than 63% of students are agree the teacher are take class as per time table, they are accessible for extra class.

Course	Academic year	Parameter	Yes	No	May be
		All the events of the institutes are conducted as per academic calendar.	91%	7%	2%
MBA	2018-19	All the event of the academic calendar are convenient to the student	87%	7%	6%
		Every year the academic calendars are similar with previous year.	50%	27%	23%

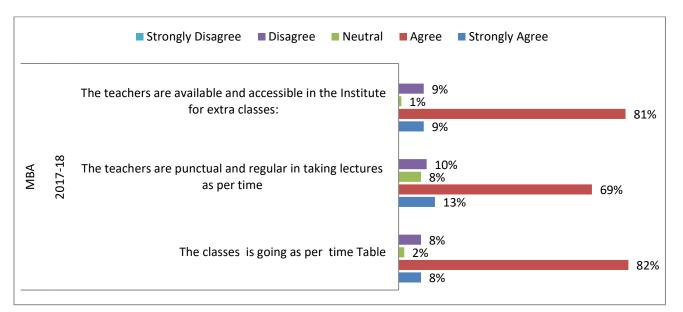


It can be seen from the graph that more than 75% of students are say yes all event are convenient to student, all the event of the institutes are academic calendar are somewhat similar to previous year, all event are convenient to student, all the events of the institutes are conducted as per academic calendar.



#### Feedback and Analysis Academic Calendar & Time Table, Extra Classes 2017-18

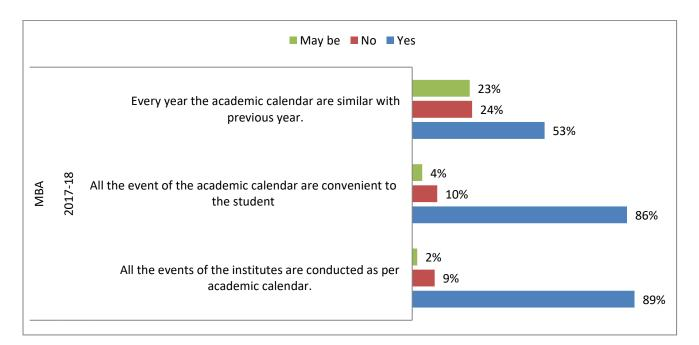
Course	Academic year	Parameter	Strongly Agree	Agree	Neutral	Disagree	Strongly Disagree
	2017-18	The classes is going as per time Table	8%	82%	7%	8%	
MBA		The teachers are punctual and regular in taking lectures as per time	13%	69%	8%	13%	
		The teachers are available and accessible in the Institute for extra classes:	9%	88%		9%	





It can be seen from the graph that more than 69% of students are agree the teacher are take class as per time table, they are accessible for extra class.

Course	Academic year	Parameter	Yes	No	May be
		All the events of the institutes are conducted as per academic calendar.	89%	9%	2%
MBA	2017-18	All the event of the academic calendar are convenient to the student	86%	10%	4%
		Every year the academic calendars are similar with previous year.	53%	24%	23%



It can be seen from the graph that more than 53% of students are say yes all event are convenient to student, all the event of the institutes are academic calendar are somewhat similar to previous year, all event are convenient to student, all the events of the institutes are conducted as per academic calendar.



### Feedback and Analysis Academic Calendar & Time Table, Extra Classes 2016-17

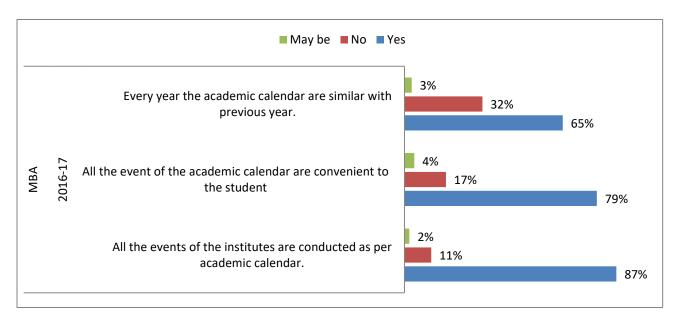
Course	Academic year	Parameter	Strongly Agree	Agree	Neutral	Disagree	Strongly Disagree
	2016-17	The classes is going as per time Table	11%	81%		5%	3%
MBA		The teachers are punctual and regular in taking lectures as per time	9%	77%	2%	11%	1%
		The teachers are available and accessible in the Institute for extra classes:	9%	62%	15%	14%	0%

		Strongly Disagree Disagree Neutral	Agree Strongly Agree	
		The teachers are available and accessible in the Institute for extra classes:	0% 14% 15% 9%	62%
MBA	2016-17	The teachers are punctual and regular in taking lectures as per time	1% 2% 9%	77%
		The classes is going as per time Table	3% 5% 11%	81%

It can be seen from the graph that more than 62% of students are agree the teacher are take class as per time table, they are accessible for extra class.



Course	Academic year	Parameter	Yes	No	May be
		All the events of the institutes are conducted as per academic calendar.	87%	11%	2%
MBA	2016-17	All the event of the academic calendar are convenient to the student	79%	17%	4%
		Every year the academic calendar are similar with previous year.	65%	32%	3%



It can be seen from the graph that more than 65% of students are say yes all event are convenient to student, all the event of the institutes are academic calendar are somewhat similar to previous year, all event are convenient to student, all the events of the institutes are conducted as per academic calendar.



#### Feedback and Analysis Academic Calendar & Time Table, Extra Classes 2015-16

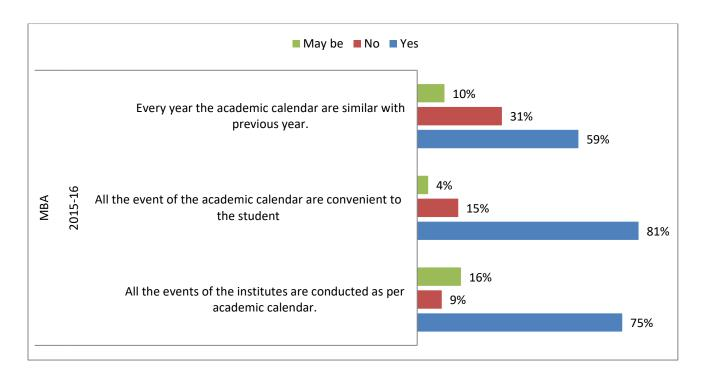
Course	Academic year	Parameter	Strongly Agree	Agree	Neutral	Disagree	Strongly Disagree
		The classes is going as per time Table	23%	61%	6%	10%	
MBA	2015-16	The teachers are punctual and regular in taking lectures as per time	13%	69%		15%	3%
		The teachers are available and accessible in the Institute for extra classes:	7%	59%	12%	16%	6%

		Strongly Disagree Disagree Neutral	Agree Strongly Agree		
		The teachers are available and accessible in the Institute for extra classes:	6% 16% 12% 7%	59%	
MBA 015-16	2015-16	The teachers are punctual and regular in taking lectures as per time	3%	69%	
	2		13%		
		The classes is going as per time Table	6% 23%	61%	



It can be seen from the graph that more than 59 % of students are agree the teacher are take class as per time table, they are accessible for extra class.

Course	Academic year	Parameter	Yes	No	May be
		All the events of the institutes are conducted as per academic calendar.	75%	9%	16%
MBA	2015-16	All the event of the academic calendar are convenient to the student	81%	15%	4%
		Every year the academic calendar are similar with previous year.	59%	31%	10%



It can be seen from the graph that more than 59% of students are say yes all event are convenient to student, all the event of the institutes are academic calendar are somewhat similar to previous year, all event are convenient to student, all the events of the institutes are conducted as per academic calendar.